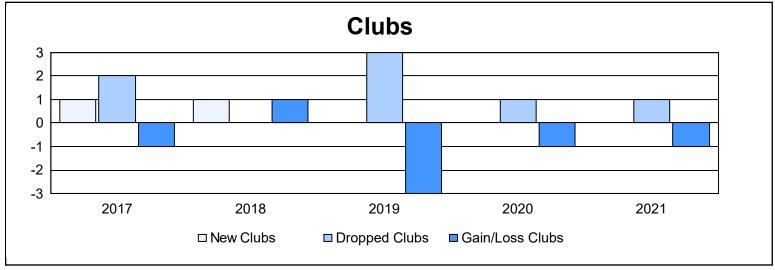
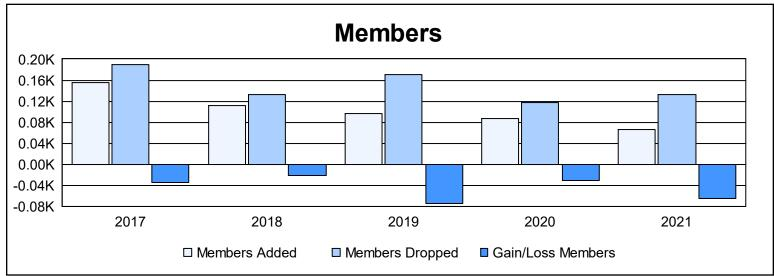
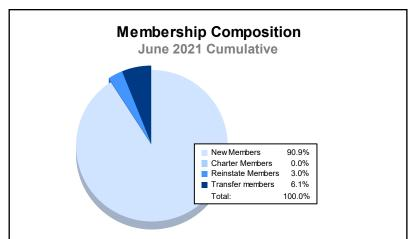
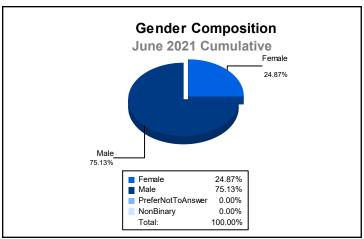
District 26 M3 As of June 2021 Cumulative

Year	New Clubs	Dropped Clubs	Gain/ Loss Clubs	New Members	Charter Members	Reinstate Members	Transfer Members	Total Member Added	Total Members Dropped	Gain/ Loss Members
2016-2017	1	2	-1	108	28	10	10	156	190	-34
2017-2018	1	0	1	76	25	5	5	111	132	-21
2018-2019	0	3	-3	79	4	8	6	97	171	-74
2019-2020	0	1	-1	75	1	3	7	86	117	-31
2020-2021	0	1	-1	60	0	2	4	66	132	-66
Average	0	1	-1	80	12	6	6	103	148	-45









MBR0065 Page 2 of 2 6/7/2022 2:08:05PM